(Minimal) (Practical) Introduction to C++ and OOP

For use in the Geant4 course

Largely incomplete Not meant to replace good C++, UML, and OOP books!

C++ basics

C++ is not an object oriented language

A "superset" of C You can write procedural code in C++

Getting started

// my first program in C++ #include <iostream> int main ()

std::cout << "Hello World!";
return 0;</pre>

// This is a **comment** line

#include <iostream>

• directive for the **preprocessor**

int main ()

- beginning of the definition of the main function
- the main function is the point by where all C++ programs start their execution
- all C++ programs must have a main function
- body enclosed in braces {}

Maria Grazia Pia

cout << "Hello World";</pre>

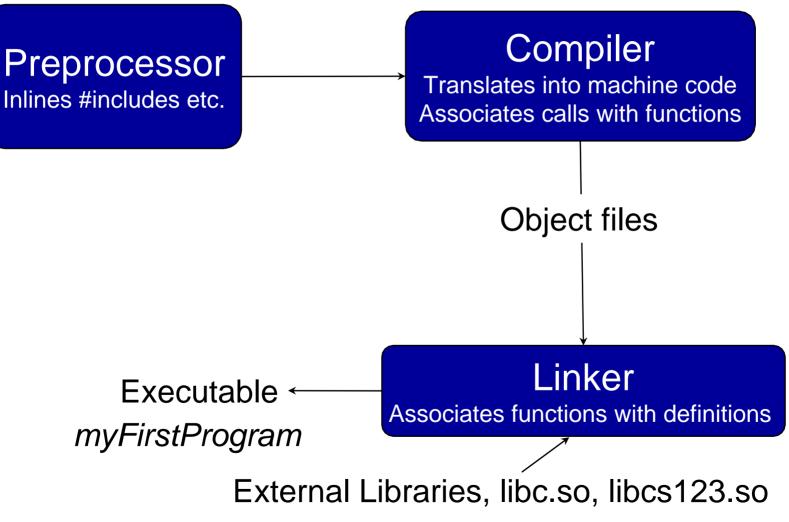
- C++ statement
- cout is declared in the iostream standard file within the std namespace
- cin
- semicolon (;) marks the end of the statement

return 0;

- the return statement causes the main function to finish
- return may be followed by a return code (here: 0)
 - return code 0 for the main function is generally interpreted as the program worked OK

Compilation

make myFirstProgram



Using namespace

#include <iostream>
#include <string>

std::string question = "What do I learn this week?";
std::cout << question << std::endl;</pre>

using namespace std;

string answer = "How to use Geant4"; cout << answer << endl; #include <iostream>
#include <string>
using namespace std;
int main ()

// declaring variables: int a, b; // declaration int result; // process: a = 5: b = 2;a = a + 1;result = a - b; // print out the result: cout << result << endl;</pre> string myString = "This is a string"; cout << myString << endl; const int neverChangeMe = 100; // terminate the program: return 0; Maria Grazia Pia

Variables

Scope of variables

- global variables can be referred from anywhere in the code
- local variables: limited to the block enclosed in braces ({})

Initialization

int a = 0; // assignment operator
int a(0); // constructor

const

the value cannot be modified after definition

References and **Pointers**

The address that locates a variable within memory is what we call a *reference* to that variable

x = &y;// reference operator & "the address of"Referenceis an aliasint i = 10;
int& ir = i;
ir = ir + 1;// reference (alias)
// increment i

A variable which stores a reference to another variable is called a **pointer** Pointers are said to "point to" the variable whose reference they store

z = *x; // z equal to *"value pointed by"* x

double* z; // z is a pointer to a double double x = 35.7; z = &x; // therefore *z is 35.7

Z = 0; // null pointer (not pointing to any valid reference or memory address) Maria Grazia Pia Read pointer declarations right to left

// A const River
const River nile;

// A pointer to a const River
const River* nilePc;

// A const pointer to a River
River* const nileCp;

// A const pointer to a const River
const River* const nileCpc;

Dynamic memory

Operator new

pointer = new type

Student* paul = new Student;

If the allocation of this block of memory failed,
the failure could be detected by checking if paul took a null pointer value:
if (paul == 0) {
 // error assigning memory, take measures
};

Operator delete

delete paul;

Dynamic memory should be freed once it is no longer needed, so that the memory becomes available again for other requests of dynamic memory Rule of thumb: every **new** must be paired by a **delete** Failure to free memory: **memory leak**

```
C++ Gotcha
```

```
Do not return pointers (or references)
to local variables!
```

```
double* myFunction(void) {
 double d;
 return &d:
int main() {
 double* pd = myFunction();
 *pd = 3.14;
 return 0;
                              Boom! (maybe)
```

C++ "Gotcha"

Uninitialized pointers are bad!

int* i;

```
if ( someCondition ) {
    ...
    i = new int;
} else if ( anotherCondition ) {
    ...
    i = new int;
} "null pointer exception"
*i = someVariable;
```

Memory allocation jargon

• "on the stack"

- scope: block delimited by {}
- object alive till it falls out of scope
- calls constructor / destructor

• "on the heap"

- new and delete operators
- new calls constructor, delete calls destructor
- object exists independently of scope in which it was created
- also "on the free store" or "allocated in dynamic memory"
- be careful: new \rightarrow delete, new[] \rightarrow delete[]
- for safety, same object should both allocate and deallocate

Operators (most common ones)

Assignment =

- Arithmetic operators +, -, *, /, %
- **Compound assignment +=, -=, *=, /=, ...** a+=5; // a=a+5;

Increase and decrease ++, --

Relational and equality operators ==, !=, >, <, >=, <=

Logical operators ! (not), && (and), || (or)

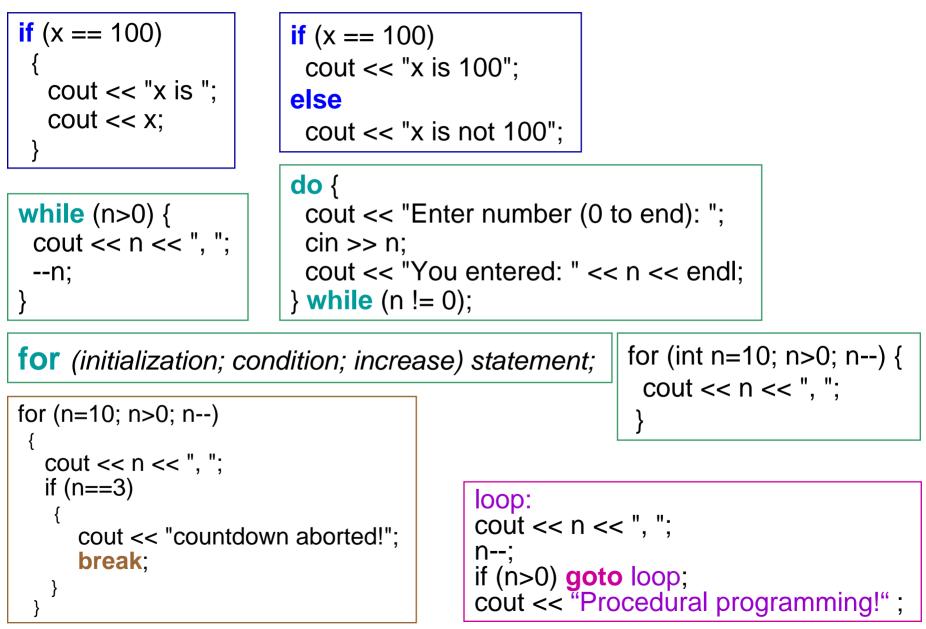
Conditional operator (?)

// returns whichever is greater, a or b

Explicit type casting operator

int i; float f = 3.14; i = (int) f;

Control structures



Functions

In C++ *all* function parameters are passed by **copy**

Type name(parameter1, parameter2, ...)
{
statements...;
return somethingOfType;
}
No type: void
void printMe(double x)
{
std::cout << x << std::endl;
}

Arguments passed by value and by reference

int myFunction (int first, int second);

Pass a **copy** of parameters

int myFunction (int& first, int& second);

Pass a **reference** to parameters They may be **modified** in the function!

int myFunction (const int& first, const int& second);

Pass a **const reference** to parameters They may **not** be **modified** in the function!

More on Functions

Default values in parameters

```
double divide (double a, double b=2.)
 double r;
 r = a / b:
 return r:
```

```
int main ()
```

```
cout << divide (12.) << endl;
return 0;
```

Overloaded functions Same name, different parameter type A function cannot be overloaded only by its return type int operate (int a, int b) double operate (double a, double b) return (a*b);

return (a/b);

OOP basics

OOP basic concepts

Object, Class

 A class defines the abstract characteristics of a thing (object), including the thing's attributes and the thing's behaviour

• Inheritance

- "Subclasses" are more specialized versions of a class, which *inherit* attributes and behaviours from their parent classes (and can introduce their own)

Encapsulation

- Each object exposes to any class a certain *interface* (i.e. those members accessible to that class)
- Members can be **public**, **protected** or **private**

Abstraction

- Simplifying complex reality by modelling classes appropriate to the problem
- One works at the most appropriate level of inheritance for a given aspect of the problem

Polymorphism

It allows one to treat derived class members just like their parent class' members
 Maria Grazia Pia

Class and Object

Object: is characterized by attributes (which define its state) and operations

A class is the blueprint of objects of the same type

```
class Rectangle {
  public:
    Rectangle (double,double); // constructor
    ~Rectangle() { // empty; } // destructor
    double area () { return (width * height); } // member function
    private:
    double width, height; // data members
};
```

```
Rectangle rectangleA (3.,4.); // instantiate an object of type "Rectangle"
Rectangle* rectangleB = new Rectangle(5.,6.);
cout << "A area: " << rectangleA.area() << endl;
cout << "B area: " << rectangleB->area() << endl;
delete rectangleB; // invokes the destructor
```

The class interface in C++

Usually defined in a header (.h or .hh) file:

class Car { public: // Members can be accessed by any object

protected:

// Can only be accessed by Car and its derived objects

private:

// Can only be accessed by Car for its own use.
};

Constructor and assignment

class String {

public:

String(const char* value); // constructor

String(const String& rhs); // copy constructor

~String();

String& operator=(const String& rhs); // assignment operator private:

```
char* data;
```

};

```
int main() {
    String s1 = "anton";
    String s2( "luciano" );
    s2 = s1;
};
```

Classes: Basic Design Rules

- Hide all member variables
- Hide implementation functions and data
- Minimize the number of public member functions
- Avoid default constructors
- Use const whenever possible / needed

OK:	A invokes a function of a B object A creates an object of type B A has a data member of type B
Bad:	A uses data directly from B (without using B's interface)
Even worse:	A directly manipulates data in B
Maria Grazia Pia	

Inheritance

- A key feature of C++
- Inheritance allows to create classes derived from other classes

};

- Public inheritance defines an "is-a" relationship
 - In other words: what applies to a base class applies to its derived classes

class Base {
 public:
 virtual ~Base() {}
 virtual void f() {...}
 protected:
 int a;
 private:
 int b; ...
};

```
class Derived : public Base {
  public:
    virtual ~Derived() {}
    virtual void f() {...}
    ...
```

Polymorphism

 Mechanism that allows a derived class to modify the behaviour of a member declared in a base class

Base* b = new Derived; b->f(); delete b;

Which f() gets called?

Liskov Substitution Principle

 One way of expressing the notion of subtype (or "is-a")

If Derived is a subtype of Base, then Base can be replaced everywhere with Derived, without impacting any of the desired properties of the program

 In other words, you can substitute Base with Derived, and nothing will "go wrong"

Inheritance and virtual functions

```
class Shape
                               A virtual function defines the
                                 interface and provides an
public:
                                 implementation; derived
  Shape();
                                    classes may provide
  virtual void draw();
                               alternative implementations
};
class Circle : public Shape
                               class Rectangle : public Shape
{
                               {
  public:
                                 public:
       Circle (double r);
                                      Rectangle(double h, double w);
       void draw();
                                  private:
  private:
                                      double height, width;
       double radius;
                               };
};
```

Abstract classes, Abstract interfaces

Abstract Interface

a class consisting of pure virtual functions only

A pure virtual function defines the interface and delegates the implementation to derived classes

class Rectangle : public Shape

```
public:
```

Rectangle(double h, double w); double area();

```
private:
```

};

double height, width;

Concrete class

Abstract class,

```
class Shape cannot be
{    instantiated
    public:
        Shape();
    virtual area() = 0;
};
```

class Circle : public Shape

public: Circle (double r); double area(); private:

double radius;

```
ινιατία Οταλία Για
```

ł

Inheritance and Virtual Functions

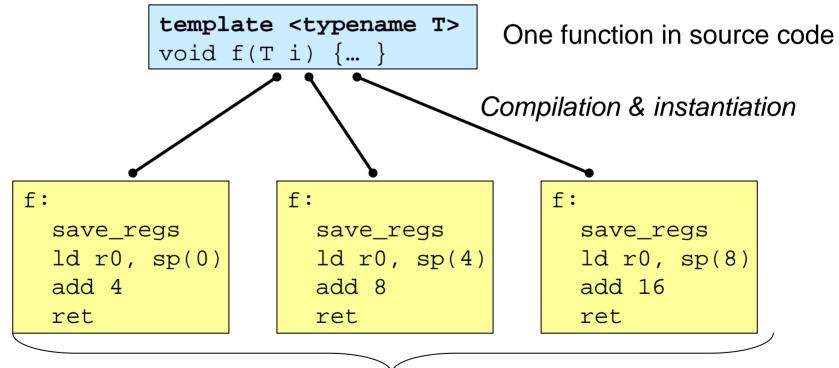
	Inheritance of the interface	Inheritance of the implementation
Non virtual function	Mandatory	Mandatory
Virtual	Mandatory	By default
function		Possible to reimplement
Pure virtual function	Mandatory	Implementation is mandatory

More C++

Templates

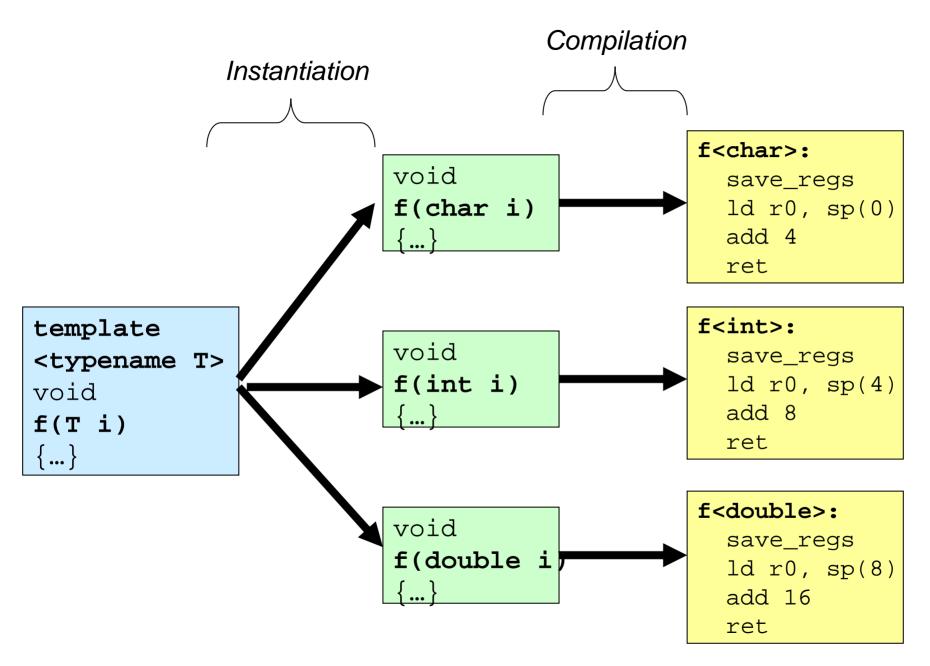
Minimal introduction, only to introduce STL

- A C++ template is just that, a template
- A single template serves as a pattern, so it can be used multiple times to create multiple instantiations



Function templates
Class templates
Member templates

Multiple functions in assembly language



Standard Template Library (STL)

Containers

Sequence

- vector: array in contiguous memory
- list: doubly-linked list (fast insert/delete)
- deque: double-ended queue
- stack, queue, priority queue

Associative

- map: collection of (key,value) pairs
- set: map with values ignored
- multimap, multiset (duplicate keys)

Other

- string, basic_string
- valarray: for numeric computation
- bitset: set of N bits

Algorithms

Non-modifying

 find, search, mismatch, count, for_each

Modifying

copy, transform/apply, replace, remove

Others

- unique, reverse, random_shuffle
- sort, merge, partition
- set_union, set_intersection, set_difference
- min, max, min_element, max_element
- next_permutation, prev_permutation

std::string

Example:

```
#include <string>
void FunctionExample()
{
  std::string s, t;
  char c = 'a';
  s.push_back(c); // s is now "a";
  const char* cc = s.c_str(); // get ptr to "a"
  const char dd[] = `like';
  t = dd; // t is now "like";
  t = s + t; // append "like" to "a"
}
```

std::vector

Example:

```
whenever possible
#include <vector>
void FunctionExample()
ł
 std::vector<int> v(10);
  int a0 = v[3];
                    // unchecked access
  int a1 = v.at(3); // checked access
 v.push back(2); // append element to end
 v.pop_back();
                    // remove last element
 size_t howbig = v.size(); // get # of elements
 v.insert(v.begin()+5, 2); // insert 2 after 5th element
```

use std::vector,

not built-in C-style array,

std::vector (more)

Example:

#include <vector>
#include <algorithm>

```
void FunctionExample()
{
  std::vector<int> v(10);
  v[5] = 3; // set fifth element to 3
  std::vector<int>::const iterator it
                  = std::find(v.begin(), v.end(), 3);
  bool found = it != v.end();
  if (found) {
    int three = *it;
     }
}
Maria Grazia Pia
```

Iterators

- *iterator* kind of generalized pointer
- Each container has its own type of iterator

```
void FunctionExample() {
  stl::vector<int> v;
  stl::vector<int>::const_iterator it = v.begin();
  for (it = v.begin() ; it != v.end() ; it++) {
     int val = *it;
  }
}
```

A few practical issues

Organizational Strategy

image.hh

Header file: Class definition

void SetAllPixels(const Vec3& color);

image.cc

.cc file: Full implementation

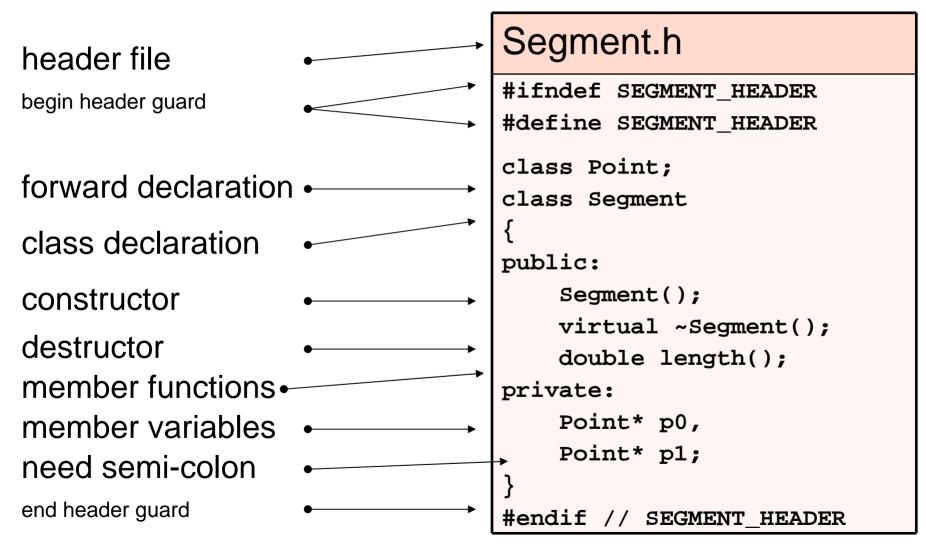
```
void Image::SetAllPixels(const Vec3& color) {
  for (int i = 0; i < width*height; i++)
    data[i] = color;
}</pre>
```

main.cc

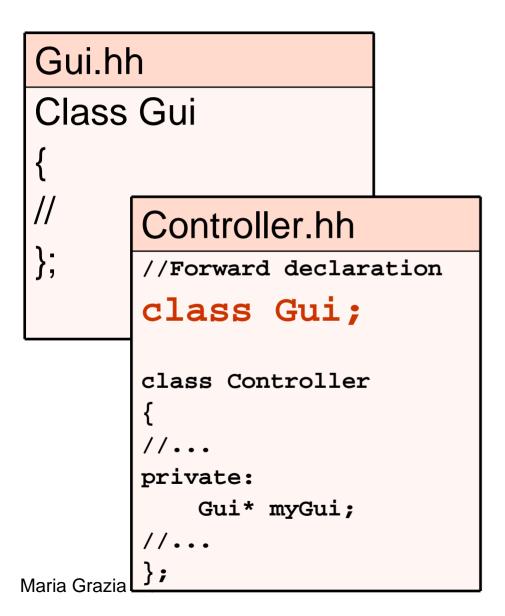
Main function

```
myImage.SetAllPixels(clearColor);
```

How a Header File looks like



Forward Declaration



 In header files, only include what you must

 If only pointers to a class are used, use forward declarations

Header file and implementation

File Segment.hh

```
#ifndef SEGMENT_HEADER
#define SEGMENT_HEADER
```

class Point; class Segment

public:

```
Segment();
virtual ~Segment();
double length();
```

private:

Point* p0, Point* p1;

```
};
#endif // SEGMENT_HEADER
```

File Segment.cc

```
#include "Segment.hh"
#include "Point.hh"
```

```
Segment::Segment() // constructor
```

```
p0 = new Point(0.,0.);
p1 = new Point(1.,1.);
```

```
Segment::~Segment() // destructor
```

delete p0; delete p1;

```
double Segment::length()
```

function implementation ...

"Segmentation fault (core dumped)"

Typical causes:

int intArray[10]; intArray[10] = 6837; Access outside of array bounds

Image* image; image->SetAllPixels(colour); Attempt to access a NULL or previously deleted pointer

These errors are often very difficult to catch and can cause erratic, unpredictable behaviour

UML

Unified Modelling Language

• The UML is a graphical language for

- specifying
- visualizing
- constructing
- documenting

the artifacts of software systems

- Define an easy-to-learn, but semantically rich visual modeling language
- Added to the list of OMG adopted technologies in November 1997 as UML 1.1
- Version evolution

Building Blocks

• The basic building blocks of UML are:

- model elements
 - classes, interfaces, components, use cases etc.
- relationships
 - associations, generalization, dependencies etc.
- diagrams
 - class diagrams, use case diagrams, interaction diagrams etc.
- Simple building blocks are used to create large, complex structures

Structural Modeling: Core Elements

Construct	Description	Syntax
class	a description of a set of objects that share the same attributes, operations, methods, relationships and semantics	
interface	a named set of operations that characterize the behavior of an element	o «interface»
component	a physical, replaceable part of a system that packages implementation and provides the realization of a set of interfaces.	
node	a run-time physical object that represents a computational resource	
constraint	a semantic condition or restriction	{constraint}

Structural Modeling: Core Relationships

Construct	Description	Syntax
association	a relationship between two or more classifiers that involves connections among their instances	
aggregation	A special form of association that specifies a whole-part relationship between the aggregate (whole) and the component part	
generalization	a taxonomic relationship between a more general and a more specific element	
dependency	a relationship between two modeling elements, in which a change to one modeling element (the independent element) will affect the other modeling element (the dependent element)	
realization	a relationship between a specification and its implementation	>

ľ

Class

- Classes can have 4 parts
 - Name
 - Attributes
 - Operations
 - Responsibilities
- Classes can show
 visibility and types

MyClassName

+Some**Public**Attribute : SomeType

-SomePrivateAttribute : SomeType

#SomeProtectedAttribute : SomeType

+ClassMethodOne()

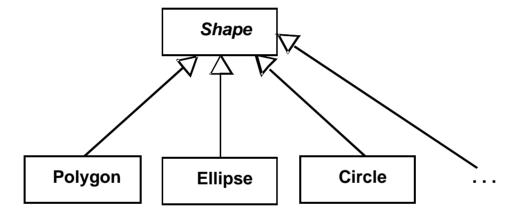
+ClassMethodTwo()

Responsibilities

-- can optionally be described here.

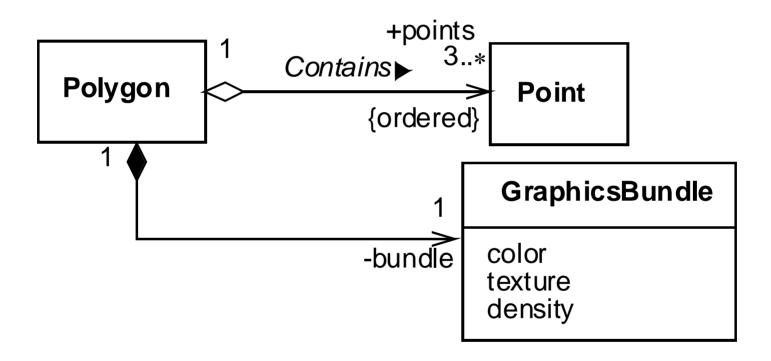
• All parts but the Name are optional

Generalization



Models inheritance

Associations



Aggregation is a relationship in which one object is a part of another

A aggregates B

=

B is part of A, but their lifetimes may be different

Composition is a relationship in which one object is an integral part of another

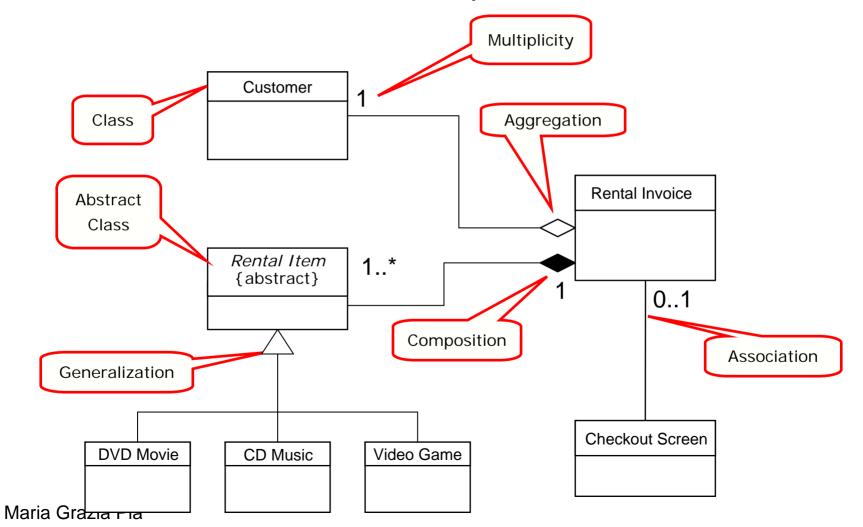
> A contains B = B is part of A, and their lifetimes are the same

Main UML Diagrams

- Class Diagrams
- Use Case Diagrams
- Collaboration Diagrams
- Sequence Diagrams
- Package Diagrams
- Component Diagrams
- Deployment Diagrams
- Activity Diagrams
- State Diagrams

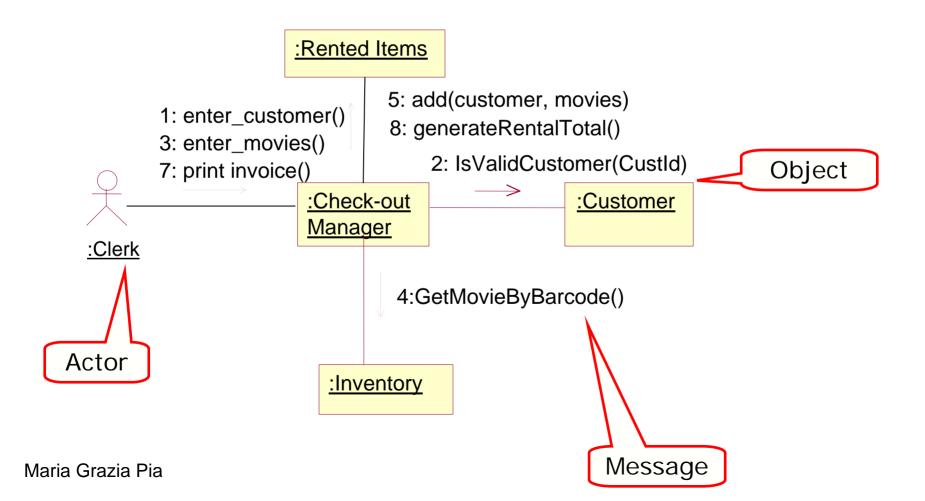
UML Class Diagram

Describe the **classes** in the system and the **static** relationships between classes



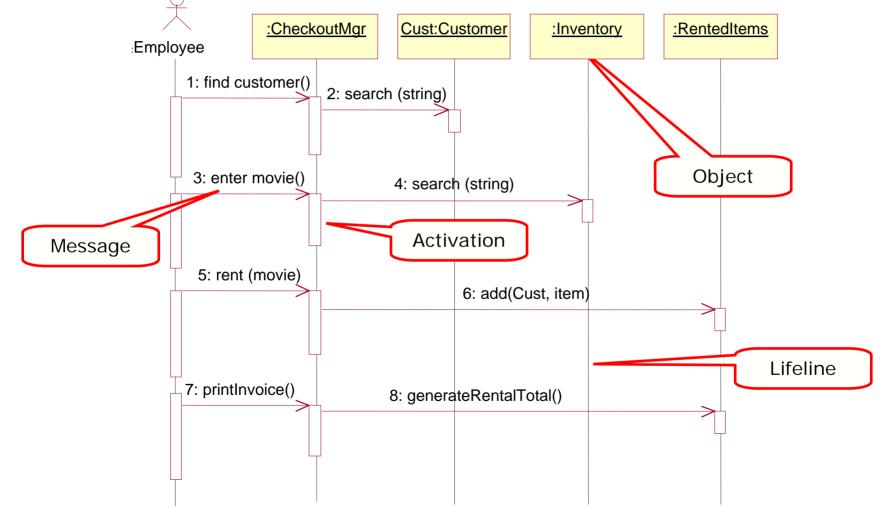
Collaboration Diagram - Rent Movie

Describe object **interactions** organized around the objects and their links to each other



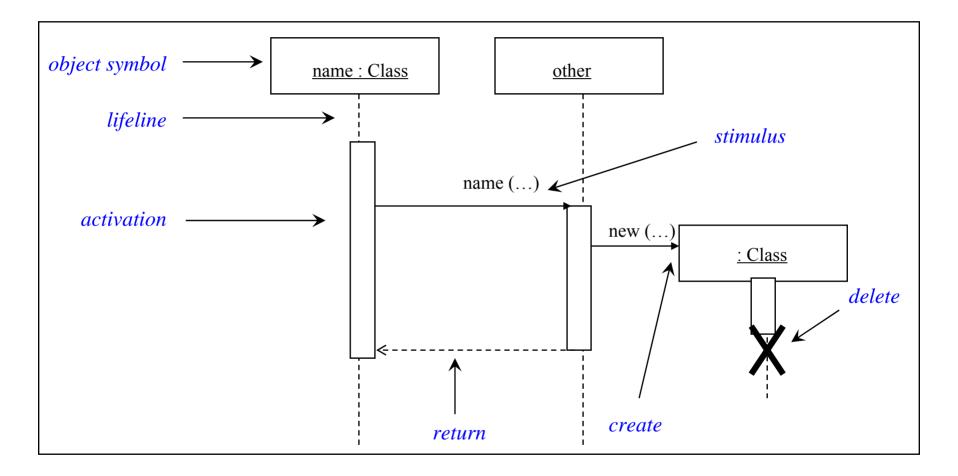
Sequence Diagram - Rent Movie

Describe interactions between objects arranged in time sequence

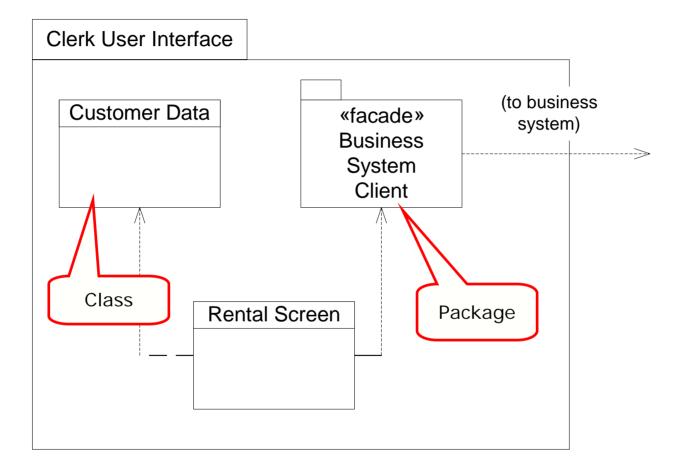


Sequence and collaboration diagrams can be cloned from each other Maria Grazia Pia

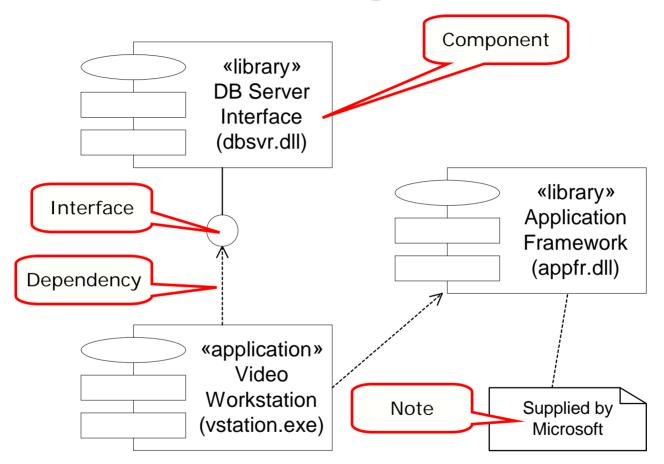
Sequence Diagram



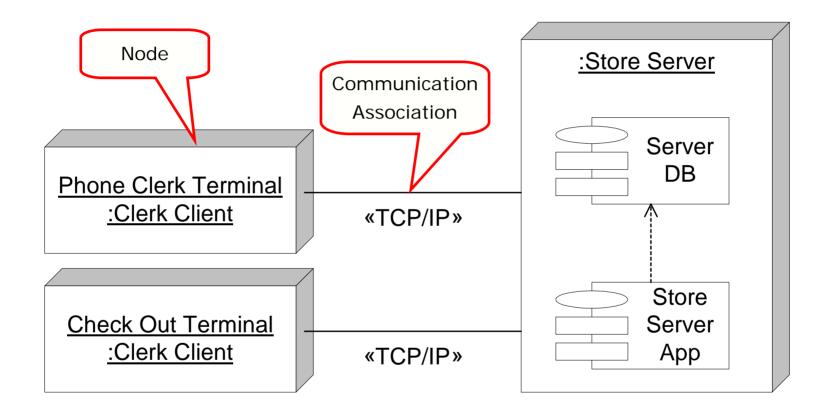
Package Diagram



Component Diagram




Deployment Diagram



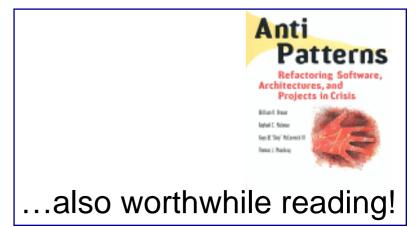
Introduction to Design Patterns

Design Patterns

Gamma, Helm, Johnson and Vlissides Design Patterns, Addison-Wesley 1995, ISBN 0-201-63361-2 (Gang-of-Four)



- Each design pattern names, explains and evaluates an important and recurring design in object-oriented systems
- A design pattern makes it easier to reuse successful designs and architectures
- Three categories of patterns
 - Creational
 - Structural
 - Behavioral



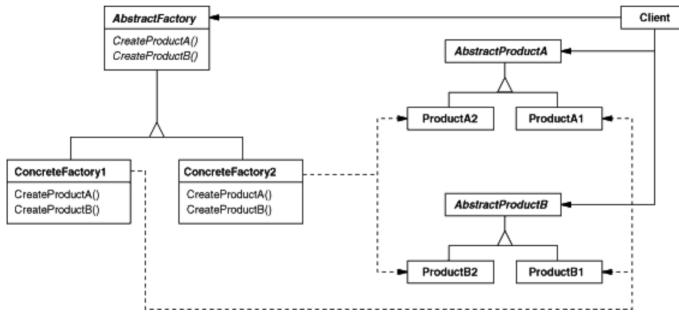
List of design patterns

- Abstract Factory
- Adapter
- Bridge
- Builder
- Chain of Responsibility
- Command
- Composite
- Decorator
- Facade
- Factory Method
- Flyweight
- Interpreter

- Iterator
- Mediator
- Memento
- Observer
- Prototype
- Proxy
- Singleton
- State
- Strategy
- Template Method
- Visitor

Abstract Factory

Provide an interface for creating families of related or dependent objects without specifying their concrete classes



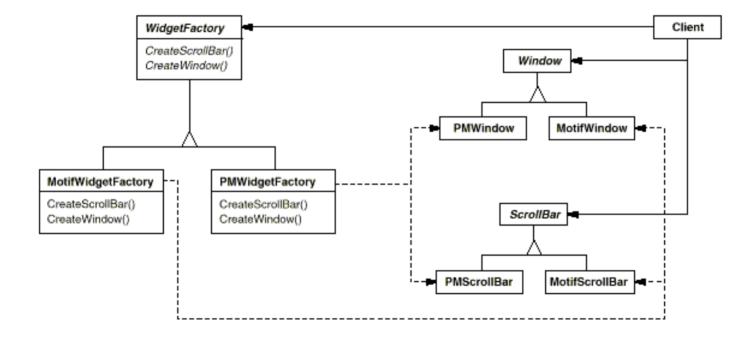
• AbstractFactory

- declares an interface for operations that create product objects

ConcreteFactory

implements the operations to create concrete product objects
 Maria Grazia Pia

Abstract Factory example



Singleton

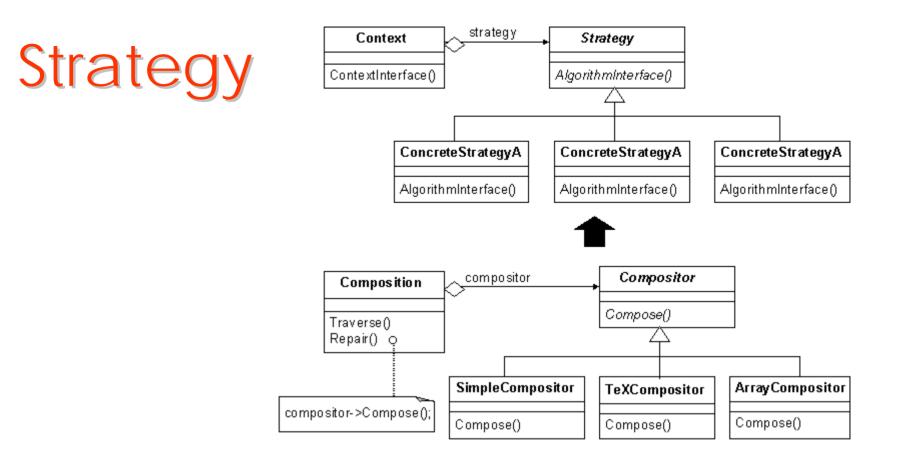
 Ensure a class only has one instance, and provide a global point of access to it

- Many times need only one instance of an object
 - one file system
 - one print spooler
 - ...

Singleton

- defines a class-scoped instance() operation that lets clients access its unique instance
- may be responsible for creating its own unique instance

Singleton		
static Instance() 0 SingletonOperation() GetSingletonData()	re	atum uniqueInstance
static uniqueInstance singletonData		



- Allow any one of a family of related algorithms to be easily substituted in a system
- Define a family of algorithms, encapsulate each one, and make them interchangeable
- Strategy lets the algorithm vary independently from clients that use it Maria Grazia Pia

Further reading

Books

+ Get a good mentor!

- There are many good C++, OOP, UML, OOAD books on the market
 - The following is just a personal selection

Introductory C++ book

S. B. Lippman, J. Lajoie, C++ primer, Addison-Wesley

Reference STL book

• N. Josuttis, The C++ Standard Library, A Tutorial and Reference, Addison-Wesley

More advanced C++ books

- S. Meyers, Effective C++, Addison-Wesley
- S. Meyers, More effective C++, Addison-Wesley
- S. Meyers, Effective STL, Addison-Wesley

UML books

- M. Fowler, UML distilled, Addison-Wesley
- G. Booch et al., The Unified Modeling Language, User Guide, Addison-Wesley

Basic OOAD books

- G. Booch, OO analysis and design, Addison-Wesley
- R. Martin, Designing OO C++ applications using the Booch method, Prentice Hall
 Advanced design books
- E. Gamma et al., Design Patterns, Addison-Wesley
- John Lakos, Large-Scale C++ Software Design, Addison-Wesley

Hardcore design book

• A. Alexandrescu, Modern C++ design, Addison-Wesley