Analysis tools: Theory discussion

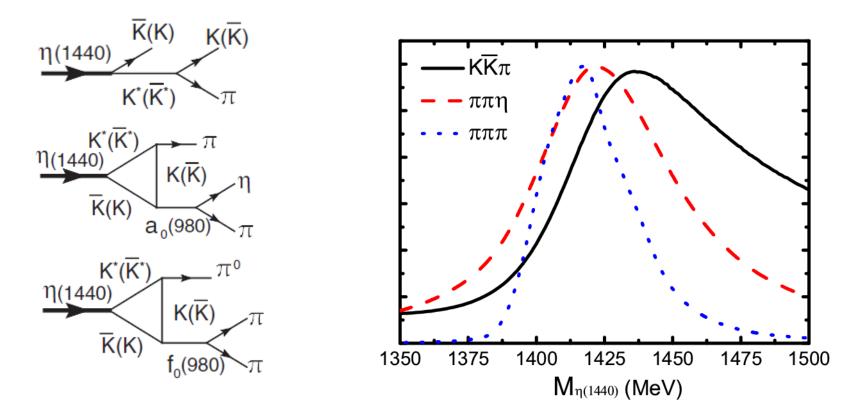
Conveners: Michael Doring & Bing-Song Zou

Issues:

- 1) Model dependence for coupled-channel 2-body scatterings SAID, MAID, Bonn-Gachina -- K-matrix EBAC, Juelich -- DCC integrals unitarity: how many channels ? only 2-body ones ? pole values: model independent ? BRs ?
- 2) Connection between various isobar results from production processes and coupled-channel two-body scattering results BW fit or K-matrix fit ? how to deal with energy-dependence of production vertices and decay dynamics ?
- **3)** What PWA approaches experiments are supposed to use ?

1. Coupled channel dynamics

J/ ψ > γη(1440) > γ (KKπ, ππη, πππ) as an example J.J.Wu, X.H.Liu, Q.Zhao, B.S.Zou, PRL108 (2012) 081803



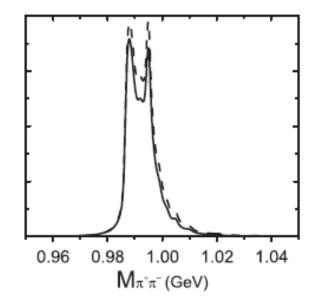
Simple BW fit to mass spectra of different final states → very different mass and width for the same resonance !

Triangle singularity \rightarrow **natural explanation of BRs**

 $J/\psi \rightarrow \gamma \eta (1440) \rightarrow \gamma \overline{K}K\pi$ $J/\psi \rightarrow \gamma \eta (1440) \rightarrow \gamma \pi^{+}\pi^{-}\eta$ $J/\psi \rightarrow \gamma \eta (1440) \rightarrow \gamma \pi^{+}\pi^{-}\pi^{0}$

 $(2.8 \pm 0.6) \times 10^{-3}$ $(3.0 \pm 0.5) \times 10^{-4}$ $(1.5 \pm 0.2) \times 10^{-5}$

& narrow f₀(980) width Γ = 9.5 ± 1.1 MeV in J/ ψ → $\gamma \pi^+ \pi^- \pi^0$ BESIII coll., PRL108 (2012) 182001



 $\eta(1440) = \eta(1405 \sim 1475)$

J.J.Wu, X.H.Liu, Q.Zhao, B.S.Zou, PRL108 (2012) 081803 2. Breit-Wigner (BW) fit to a resonance For a single resonance production:

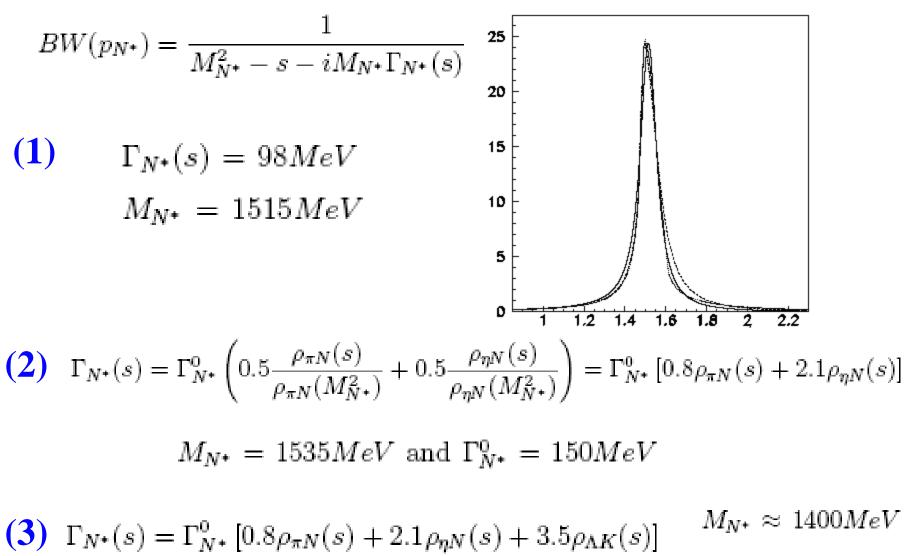
$$T_{ab}^{P}(s) = \frac{N_{ab}(s)}{M_{R}^{2} - s - iM_{R}\Gamma_{R}}$$

 $N_{ab}(s)$ is process dependent ! Taking it as a constant may or may not be a good approximation.

Coupled channel dynamics is important: eg. $J/\psi \rightarrow \pi^+\pi^-\pi^0 \rightarrow \overline{K}K\pi$ Guo, Mitchell, Shepherd, Szczepaniak, PRD85 (2012) 056003 $J/\psi \rightarrow a_2\rho \rightarrow \pi^+\pi^-\pi^0$, Li, Bugg, Zou, PRD55 (1997) 1421

Many channels are strongly coupled with N_{ab}(s) hardly predictable

Energy dependent width in BW fit: eg. N*(1535) B.C.Liu, B.S.Zou, PRL 96(2006)042002



 $\Gamma_{N^*}^0 = 270 MeV$

For people doing PWA with simple BW fit to data:

Please keep in mind uncertainties of N_{ab}(s) and D(s) for each single resonance and more complicated interfering overlapping resonances, do not claim too much from the fit. **3. Unitarity and K-matrix approach**

Relations among S-matrix, T-matrix, K-matrix

S = I + 2i
$$\rho$$
 T,
T = $\frac{K}{1 - i\rho K}$
Unitarity relation: S⁺S = I \rightarrow ImT = T⁺ ρ T, Im $\frac{1}{T} = -\rho$
 $\rightarrow \frac{1}{T} = \frac{1}{K} - i\rho$, K ~ real

T

For a single channel BW resonance:

$$S = \frac{M_R^2 - s + ig^2\rho(s)}{M_R^2 - s - ig^2\rho(s)}, \ T = \frac{g^2}{M_R^2 - s - ig^2\rho(s)}, \ K = \frac{g^2}{M_R^2 - s}$$

How to add two resonances for a single channel 2-body scattering ?

1)
$$T = \frac{g_1^2}{M_1^2 - s - ig_1^2\rho(s)} + \frac{g_2^2}{M_2^2 - s - ig_2^2\rho(s)}$$
 violates unitarity

2)
$$K = \frac{g_1^2}{M_1^2 - s} + \frac{g_2^2}{M_2^2 - s} \rightarrow T = \frac{g_1^2(M_2^2 - s) + g_2^2(M_1^2 - s)}{(M_1^2 - s)(M_2^2 - s) - i\rho(s)[g_1^2(M_2^2 - s) + g_2^2(M_1^2 - s)]}$$

3)
$$S = \frac{M_1^2 - s + ig_1^2\rho(s)}{M_1^2 - s - ig_1^2\rho(s)} \times \frac{M_2^2 - s + ig_2^2\rho(s)}{M_2^2 - s - ig_2^2\rho(s)}$$
$$\longrightarrow T = \frac{g_1^2(M_2^2 - s) + g_2^2(M_1^2 - s)}{[M_1^2 - s - ig_1^2\rho(s)][M_2^2 - s - ig_2^2\rho(s)]}$$

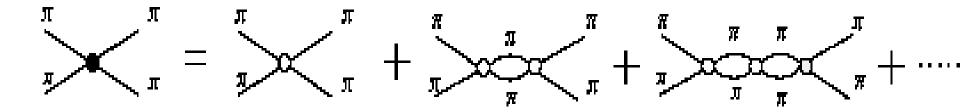
For a multi-hadron production final state

$$T_p = \frac{C_1(s)}{M_1^2 - s - ig_1^2\rho(s)} + \frac{C_2(s)}{M_2^2 - s - ig_2^2\rho(s)}$$

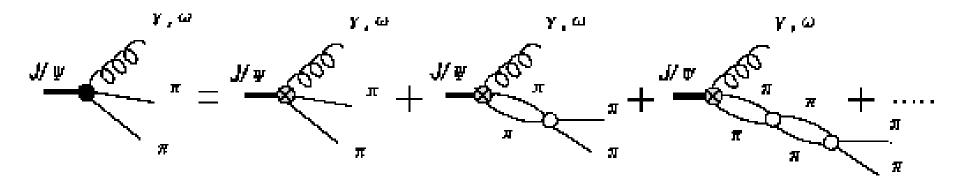
not violating unitarity

Unitarity for two-body scattering:

 $\mathbf{T}_{el} = \mathbf{K} / (\mathbf{1} - \mathbf{i} \rho \mathbf{K}) = \mathbf{K} + \mathbf{K} \mathbf{i} \rho \mathbf{K} + \mathbf{K} \mathbf{i} \rho \mathbf{K} \mathbf{i} \rho \mathbf{K} + \dots$

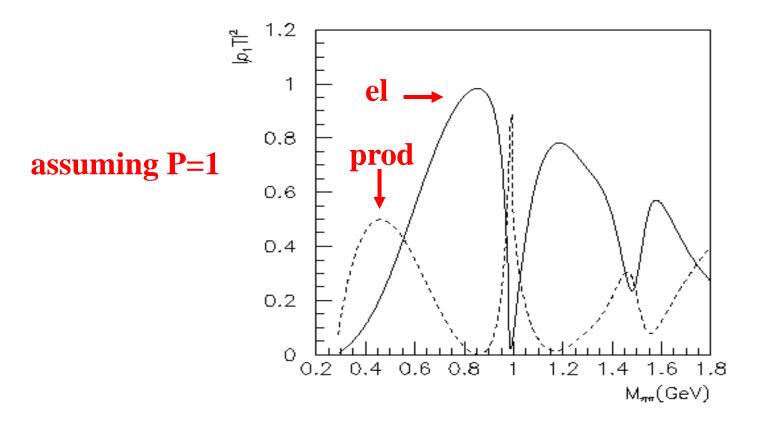


 $T_{\text{prod}} = P / (1 - i\rho K) = P + P i\rho K + P i\rho K i\rho K + \dots$



 $T_{el} \quad \mbox{from Bugg,Sarantsev,Zou Nucl. Phys. B471 (1996) 59} \\ \mbox{with σ pole at $(0.571 - i 0.420)$ GeV}$

 $T_{prod} = T_{el} * P/K$, $K = tan \delta / \rho$ for M < 0.6 GeV



Note: P is usually complex and energy-dependent

3 ways for application of K-matrix to production processes:

1) Fit production data together with data of 2-body scatterings

B.S.Zou, D.V.Bugg, PRD48 (1993) R3948 A.Sarantsev et al.

2) Fix K-matrix from 2-body scatterings, adjust P-matrix to fit the production data

Focus coll. (J.Link et al.) PLB585 (2004) 200: "Dalitz plot analysis of D(s)+ and D+ decay to pi+ pi- pi+ using the K matrix formalism"

3) Fit production data alone by adjusting K-matrix parameters freely.

Problem: the obtained K-matrix is very likely inconsistent with 2-body scattering data.

- 4. Concluding remarks
- 1) Both BW and K matrix fits have their pros and cons
- 2) Try both if possible, to get feelings on uncertainties
- **3)** One fit is better than none
- 4) Keep in mind model dependence of extracted mass and width, Do not claim new resonance too easily
- 5) For charmonium radiative decays to two pseudoscalars, it is better to give model independent bin-by-bin fit results